Create a unique play environment with PlayMounds!



The world isn't flat, why should your playground be?

Benefits of PlayMounds

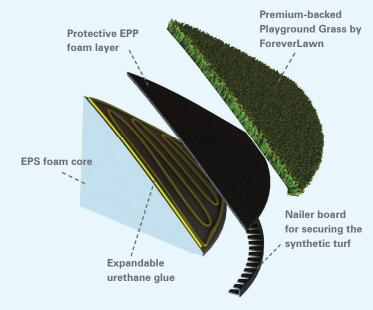
- Unlimited shape and contour options for truly unique designs.
- Guaranteed against settling.
- Built-in safety surface with a nine-foot critical fall height rating.
- Perfect for rooftop applications.
- Fast and efficient installation.
- Smaller PlayMounds can be relocated for seasonal use.
- Ability to integrate play components into the PlayMounds.
- Unique options for play surface and landscape surface designs.

What are PlayMounds?

PlayMounds™ are a line of prefabricated foam mounds that add contour and creativity to the playground landscape. With a protective layer of construction-grade expanded polyproylene (EPP), PlayMounds provide durable, long lasting surface innovations. This revolutionary design and fabrication method is patent pending, and available only from ForeverLawn®.

How are PlayMounds made?

- A core is fabricated from expanded polystyrene (EPS).
- A half-inch layer of expanded polypropylene (EPP) is added.
- The patent pending layering system provides incredible durability and longevity.
- Finished with rugged premium-backed Playground Grass™ by ForeverLawn.







Standard PlayMounds. Innovative Play.



Standard PlayMound

A mound designed to add a gentle rolling effect to your playground.

Mounds available in five sizes:

12'x12'x3' 10'x10'x3' 8'x8'x18" 5'x5'x10" 4'x4'x10"



PlayMound with Tunnel

The Standard PlayMound with tunnel was created to add an option for kids to crawl up one side and through another.

Mounds available in two sizes:

12'x12'x3' 10'x10'x3'



Bridge PlayMound

An 8' long by 4' wide by 34" high mound with a 24" tunnel for kids to explore by walking over and crawling under the mound.



Berm PlayMound

An 8' long by 4' wide by 34" high hill providing kids with the opportunity to actively traverse the surface of the playground.



Mini Hill PlayMound

A 6'11" long by 4' wide by 21" high mini hill designed to invite active exploration.



Balance Beam Mound

The standard Balance Beam Mound is an 8' wooden beam running between two PlayMounds, designed to build balance and dexterity.

Mounds available in two sizes:

5'x5'x10" 4'x4'x10"



Slide Mound

The standard Slide Mound contains a plastic slide, allowing kids to traverse the mounds in a new way.

Mounds available in two sizes:

10'x10'x3' 8'x8'x18"

PLAYGROUND GRASST









Fore er Lawn

playgroundgrass.com 866.992.7876

Playgrounds Don't Have to be Flat...



Design a One-of-a-Kind Playground with Custom PlayMounds!

Benefits of PlayMounds:

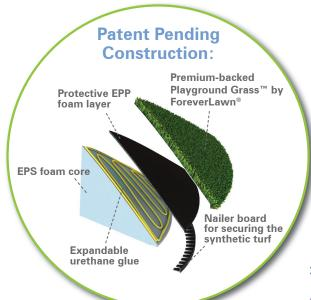
- Unlimited shape and contour options for truly unique designs.
- Guaranteed against settling.
- Built-in safety surface with a nine-foot critical fall height rating.
- Perfect for rooftop applications.
- Fast and efficient installation.
- Smaller PlayMounds[™] can be relocated for seasonal use.
- Ability to integrate play components into the PlayMounds.
- Antimicrobial premium turf options promote health and safety.




Bring Your Vision to Life with Custom PlayMounds

What are PlayMounds?

PlayMounds™ are a line of prefabricated foam mounds that add contour and creativity to the playground landscape. With a protective layer of construction-grade expanded polypropylene (EPP), PlayMounds provide durable, long lasting surface innovations. This revolutionary design and fabrication method is patent pending.





2: Shop fabrication to your exact specifications



3: Assembly in the field is easy and efficient

Custom fabrication to your exact specifications

- ForeverLawn® creates a pre-production drawing based on client requirements.
- The customer reviews the drawing and provides feedback or approval.
- Once the drawing is approved, an approximate shipping date is provided.
- Production of mounds is completed in six to eight weeks.





M1530 Rev. 06/20

